# AN ANALOGUE FRONT-END TEST-BED FOR SOFTWARE DEFINED RADIO

Vincent J. Arkesteijn, Eric A.M. Klumperink and Bram Nauta

MESA<sup>+</sup> Research Institute, IC-Design Group

University of Twente, P.O. Box 217, 7500 AE Enschede, the Netherlands v.j.arkesteijn@utwente.nl, http://icd.el.utwente.nl/

A Software Defined Radio (SDR) is a radio receiver and/or transmitter, whose characteristics can to a large extent be defined by software. Thus, an SDR can receive and/or transmit a wide variety of signals, supporting many different standards.

In our research, we currently focus on a combined receiver for Bluetooth and HiperLAN/2 to help us identify problems associated with SDR. These two standards differ significantly in characteristics like frequency band, signal bandwidth and modulation type. Combining two different standards in one receiver appears to pose new design challenges. For example, in the wide frequency range that we want to receive, many strong signals may exist. This leads to severe linearity requirements.

This paper describes some receiver architectures. One design has been selected. This receiver has been built, and some measurement results are included.

#### 1 INTRODUCTION

A Software Radio is a radio receiver and/or transmitter implemented fully in software. Because software runs on digital hardware and radio waves are analogue by nature, an analogue-to-digital converter is usually included. Due to technology constraints however, this approach is infeasible.

In recent years, interest for Software *Defined* Radio (SDR) has been increasing, as indicated for example by [2]. In a Software Defined Radio, all relevant functions of the radio can be defined (controlled, programmed) by software. This does not however necessarily mean that all functions are implemented in software, as in a Software Radio.

Software Defined Radio can bring many advantages. One advantage is the convenience for the user. Having a multi-standard terminal (mobile telephone,

	Bluetooth[4]	Hiperlan/2[3]
band	2.4 - 2.48 GHz	5.15 - 5.725 GHz
ch. bandwidth	$\sim$ 600 kHz	$\sim 16~\mathrm{MHz}$
ch. spacing	1 MHz	20 MHz
nom. bitrate	1  Mb/s	6 - 54  Mb/s
modulation	GFSK	QAM+OFDM
mult. access	FHSS	TDMA
duplex	TDD	TDD

Table 1: Some characteristics of Bluetooth and Hiperlan/2

laptop with wireless LAN interface) enables global roaming, without carrying an abundance of hardware.

A second advantage is a shorter development time and cost for the manufacturer. Assuming that software can be developed faster than hardware, a Software Defined Radio can be upgraded to a new standard, a new version of the standard or fitted with a better filter much faster than a conventional radio.

A last advantage of Software Defined Radio mentioned here, is its adaptability to a dynamic environment. A Software Defined Radio can dynamically make a trade-off between performance and energy consumption. By minimizing the performance (while still maintaining a required quality of service), battery life can be maximized.

In our project[1], we aim at SDR front-end hardware. Two groups are involved; one concentrates on the analogue part of the front-end, the other on the digital part. This paper focusses on the analogue part.

In order to locate typical SDR-related problems, and to have a test-bed for possible solutions to these problems, it was decided to build a demonstrator. This demonstrator was to be able to receive Bluetooth[4] and HiperLAN/2[3] signals. Some characteristics of these two standards are shown in table 1. As can be seen, these standards differ considerably, which should help in identifying typical SDR-problems.

In the next section, three architectures are presented, and one is selected. The selected design has been built, and section 3 discusses some results. Finally, conclusions are drawn and some ideas for further research are presented.

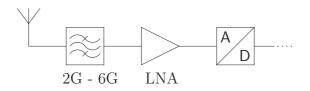


Figure 1: A Software Radio

### 2 ARCHITECTURE CONSIDERATIONS

This section describes some of the design challenges in designing a Software Defined Radio. This is done by starting with a very simple and flexible receiver, and gradually changing this into an architecture that is feasible with current technology.

The first architecture to be considered is an ideal software radio. This is shown in figure 1. The antenna signal is filtered, amplified by the low noise amplifier (LNA) and converted to digital by the analogue-to-digital converter (ADC). As the bandwidth is 4 GHz, this would require an ADC with a sample rate of at least 8 GHz.

Furthermore, the required resolution would be very high. As signals of up to 0 dBm may be present at the receiver input[3], and the maximum input noise to the demodulator is around -164 dBm/Hz, a resolution of at least 12 effective bits is required. This combination would lead to excessive power consumption when feasible, as can be seen in figure 2. This is not expected to change significantly in the near future[5].

To relax the requirement on the ADC, a second architecture is proposed. This is shown in figure 3. Since the ADC is preceded by a downconverter and a low-pass filter, sample rate and resolution requirements are relaxed.

A problem still remains, however. Both the Bluetooth and the Hiperlan/2standard specify out-of-band signal levels at which compliant receivers have to maintain a certain bit error rate. These levels are such that in a single-band receiver, these signals can be attenuated by a simple second or fourth order bandpass filter, and not present a problem. In this receiver however, these out-of-band signals are not attenuated. This results in extremely high linearity requirements. It was calculated for instance, that an IIP<sub>2</sub> of +82 dBm and an IIP<sub>3</sub> of +36 dBm were required. This was deemed unfeasible.

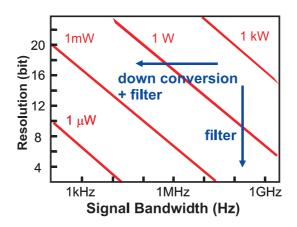


Figure 2: Power consumptions of ADC's as a function of signal bandwidth and resolution

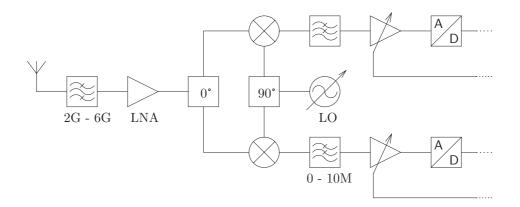


Figure 3: A Software Defined Radio with one wide RF filter

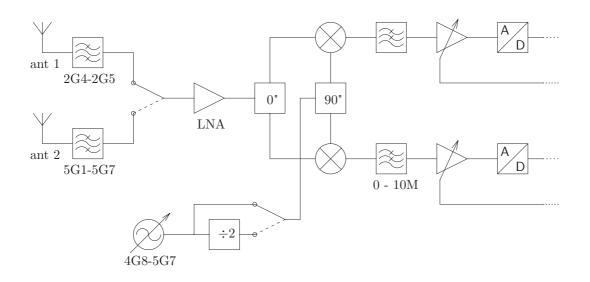


Figure 4: A Software Defined Radio with switchable RF filters

To relax linearity requirements on the LNA and mixer, a third architecture is presented. See figure 4. In stead of one RF filter, two are now present. These filters attenuate strong out-of-band unwanted signals. This leads to feasible linearity requirements.

Of course, this limits the flexibility of the architecture. But since one antenna covering the whole frequency range would also be problematical, especially when also transmitting, a switch would be required anyway. An option would be to integrate everything on one chip, excluding the antennas and filters. This way, development of a receiver for a new standard would still be sped up, because only the antenna and filter would have to be designed.

The presented architecture is a low-IF receiver when used for Bluetooth reception, and a zero-IF receiver when used for HiperLAN/2 reception.

## **3 IMPLEMENTATION**

The architecture presented in figure 4 has largely been built. The antennas, RF filters and band switch have been omitted. For the time being, a signal generator is used as a local oscillator, and a digital oscilloscope as ADC.

The rest of the receiver (LNA, power splitters, mixers, filters) has been built. All components are on separate boards, connected together using coaxial connectors. This facilitates easy experimenting with other architectures.

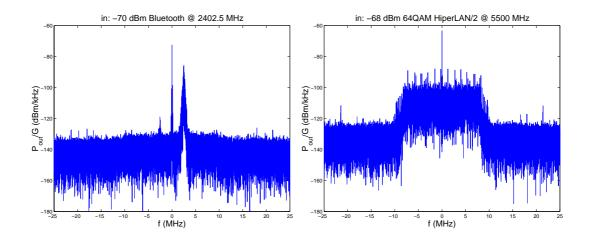


Figure 5: Measured output spectra of the receiver. Left: Bluetooth. Right: HiperLAN/2.

The receiver has been tested. The SSB noise figure at 2.4 GHz is 5.4 dB, at 5.5 GHz 14.5 dB. This includes the entire receiver, from LNA up to and including the ADC's.

Some other tests have been performed as well. Bluetooth and Hiperlan/2 signals were presented to the receiver, and the output signals can be seen in figure 5. These signals were also demodulated on a general purpose computer. More information on these demodulation tests can be found in [6]

#### 4 CONCLUSIONS AND FURTHER RESEARCH

A Software Defined Radio Front-End test-bed has been designed. It works both as a Bluetooth and a HiperLAN/2 receiver. An important bottleneck for wideband receivers appears to be the linearity requirements. This can be solved by using switchable filters.

As switchable filters impair flexibility of the receiver, an important subject of further research will be the front-end linearity of wideband receivers.

## 5 ACKNOWLEDGEMENT

We thank our colleagues from the Signals and Systems group for their work on the digital part of the front-end and for interesting discussions.

This research is supported by the PROGram for Research on Embedded Systems & Software (PROGRESS) of the Dutch organization for Scientific Research

NWO, the Dutch Ministry of Economic Affairs and the technology foundation STW.

# REFERENCES

- [1] http://nt5.el.utwente.nl/sdr/
- [2] Joseph Mitola III, "Software Radio Architecture", John Wiley & Sons, 2000.
- [3] ETSI, Broadband Radio Access Networks (BRAN); HIPERLAN Type 2; Physical (PHY) layer. 2001. ETSI TS 101 475 V1.2.2 (2001-02).
- [4] Bluetooth SIG, Specification of the Bluetooth System Core. Technical Specification Version 1.1, Bluetooth SIG, February 2001.
- [5] Robert H. Walden, "Analog-to-digital converter survey and analysis", IEEE Journal on Selected Areas in Communications, vol. 17, no. 4, pp. 539-550, Apr. 1999.
- [6] L.F.W. van Hoesel et al., "Frequency Offset Correction in a Software Defined Hiperlan/2 Demodulator using Preamble Section A", MMSA 2002, submitted for publication.